Q3 FY 21: Earnings presentation

Feb 3, 2021



Safe Harbor Notice

This presentation has been prepared by SecureKloud Technologies Ltd. solely to provide information about the Company.

No representation or warranty, express or implied is made as to, and no reliance should be placed on, the fairness, accuracy, completeness or correctness of such information or opinions contained herein. None of the Company nor any of its respective affiliates, advisers or representatives, shall have any liability whatsoever (in negligence or otherwise) for any loss howsoever arising from any use of this presentation or its contents or otherwise arising in connection with this presentation.

The information contained in this presentation is only current as of its date. The Company may alter, modify or otherwise change in any manner the content of this presentation, without obligation to notify any person of such revision or changes. Certain statements made in this presentation may not be based on historical information or facts and may be "forward-looking statements", including those relating to the Company's general business plans and strategy, its future financial condition and growth prospects, and future developments in its industry and its competitive and regulatory environment. Actual results may differ materially from these forward-looking statements due to a number of factors, including future changes or developments in the Company's business, its competitive environment, information technology and political, economic, legal and social conditions in India. Please note that this presentation is based on the publicly available information on SecureKloud Technologies Ltd. including but not limited to Company's website and Annual Reports.

This communication is for general information purposes only, without regard to specific objectives, financial situations and needs of any person. Please note that investments in securities are subject to risks including loss of principal amount. This presentation does not constitute an offer or invitation to purchase or subscribe for any shares in the Company and neither any part of it shall form the basis of or be relied upon in connection with any contract or commitment whatsoever.





Rebranding update



Suresh Venkatachari Chairman & CEO, SecureKloud Technologies

5ECUREKLOUD

" I am pleased to announce that we have successfully rebranded ourselves as SecureKloud, that reflects our leadership position and strength in the cloud transformation business with a strong focus on security, through a comprehensive suite of offerings covering the Blockchain, IDAM and Data Engineering space. A revamped brand identity is testament to the fact that we are the same trailblazing company we were when we got into the cloud business 12 years ago; however, we are going to differentiate ourselves by an intrinsic ideology where we would approach business objectives with an aura and energy of a startup with the stability of a large company, offering the best of both the worlds to our customers, employees and partners"

Company Overview

SecureKloud, formerly 8K Miles a Market Leader in **Enterprise Cloud Transformation** in highly regulated industries with stringent Cloud Security & Compliance requirements

Location

- · HQ: Chennai, India
- US HQ: Pleasanton, CA
- · Sales Office: Chicago, IL; East Brunswick, NJ; Pleasanton, CA
- DevOps Centers: Pleasanton, CA and Chennai, India

Industry Verticals

- Pharma / Life science
- Healthcare
- Automotive
- BFSI

SECUREKLOUD

Partnerships

- AWS Premier Partner
- Azure Gold Partner
- GCP Cloud Managed Services Provider
- Looker

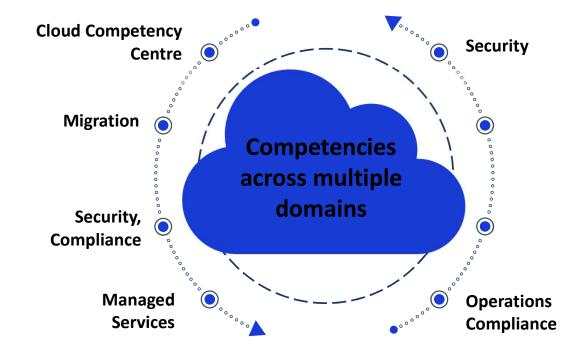
Offering

- Platforms: CloudEz, DataEz, Readable.ai and CloudAuth
- Cloud and DevOps Automation and Nextgen Managed Services
- Data Science, Analytics and AI/ML Services
- Cloud Security and Compliance (HIPAA/GxP/HITRUST)
 Services
- Health IT Advisory, EMR Implementation & Managed Services



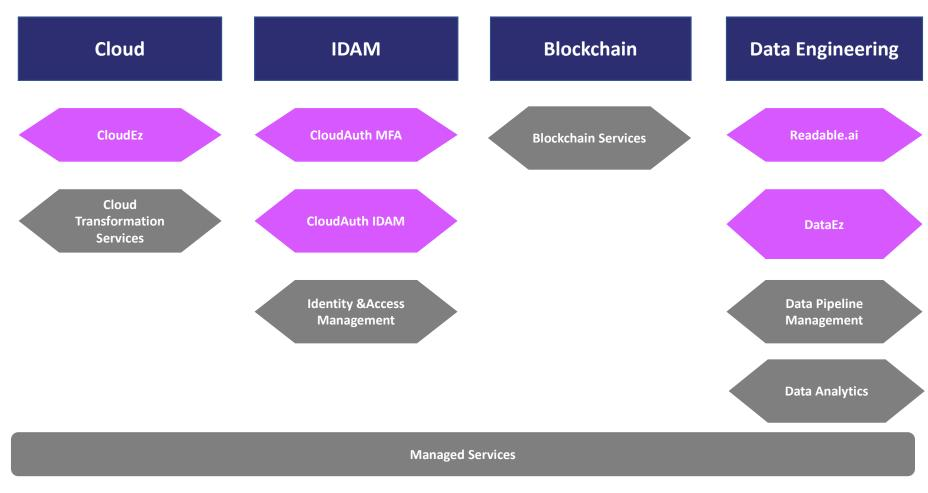
Our Cloud Expertise

- AWS Premier Consulting Partner
- Top 10 Healthcare Partner for AWS
- 3rd Party Audited Next Gen Managed Services Provider
- Extensive Knowledge & Expertise in Microsoft Azure
- Google Cloud Partner
- Complete Business
 Transformation Services
- Framework / Service Platform





Our Offerings






Service

Security & Regulatory Compliance

- Regulatory Compliance Experts
 - ✓ HIPAA, GxP, FIPS, PCI-DSS, etc.
- Battle Tested at Highly Regulated Industries
- Chaired & contributed to SAML 2.0
 Specification
- Developed multiple Patents
- First to market Cloud-SaaS IDM On-boarding
- HiTrust Certification In Progress
- ISO 27001:2013 Certified





Business Highlights

Continued To Grow Business In Pharma Vertical Despite Covid-19

- Signed early renewal of our existing large Pharma customers
- Successfully delivered PoC for one of the large Healthcare customer with our Readable.ai product
- Expanded our footprint with a Pharma customer with DevOps and Architecture support
- Expanding the Sales team for now customer acquisition
- Launching CloudEz and DataEz on AWS Marketplace

Sales Recovery From In Healthcare vertical since Covid-19 delayed several projects across US Hospital Clients

- The revenue stream and opportunity pipeline started picking up to pre-Covid level including annual renewals of contracts.
 However, Covid-19 continues to be a challenge as the second wave is beginning to affect some parts of US
- Won a major customer for MEDITECH Regulatory Consulting
- Won a major customer for Tier 3 systems support
- Readable.ai, flagship Data Engineering product, has been approved by Google and will be available from Marketplace from Q1 2021



Business Highlights

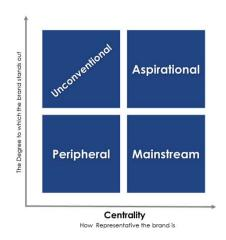
Cloud Business growth from non-Healthcare Verticals

- We are continuing to grow with our existing customers in Automotive, Aviation, Manufacturing & ICT
- Started engaging with one of our large aviation customer to provide 24x7 support
- Acquired a new customer in BFSI for assessing their SOC2 compliance and readiness to implement including 24x7 support
- Acquired a new customer for developing and managing 3rd party application connectors for their Identity Management platform
- Building competency in SOC compliance



Business Highlights

Marketing and Branding Updates



Objective to focus on being an aspirational brand

SECUREKLOUD

 New Logo designed to reflect the brand positioning, with a clean and minimalistic design

Partnership updates

AWS:

- Participated in joint AWS webinar and presented a case study on Healthcare Datalake Management platform for Personalized healthcare services
- Participated in joint AWS public case study on building data platform for inflight entertainment system for a large aviation customer
- Received premier partner status for 6th consecutive year
- Continue to be one of the top 10 healthcare partners for AWS
- Signed Meditech EMR backup/DR deals onAWS

Google Cloud:

 Recognized by Google Cloud as one of the top 8 cloud managed services providers for Healthcare Interoperability readiness program launched during this Q3 quarter.

Looker:

• Signed partnership with Looker (acquired by Google recently) for leveraging their Data Analytics platform.



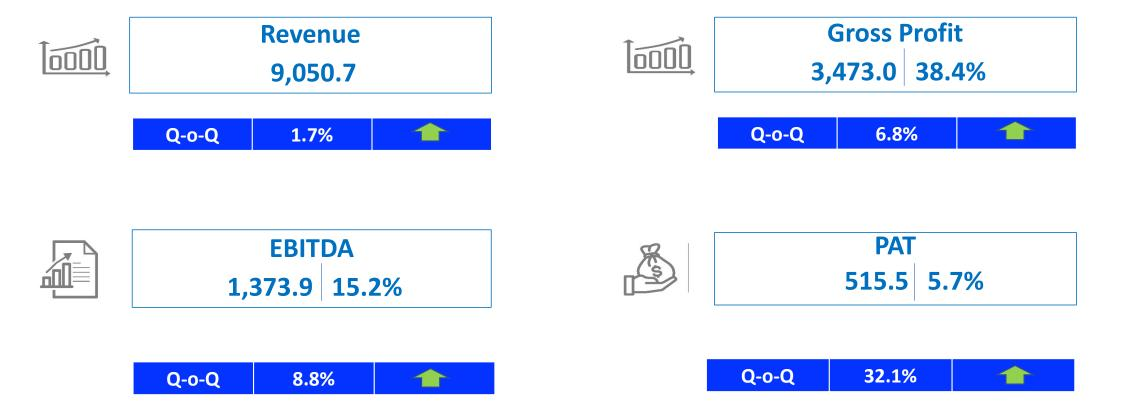
Consolidated Financial Highlights (Rs Lakhs)

Key Indicators	Q3 FY21	Q2 FY21	Q1 FY21
Revenue 1	9,050.7	8,903.7	8,807.4
Recurring Revenue 👚	34.7%	34.0%	32.5%
Gross Profit	3,473.0	3,251.9	2,641.5
Gross Profit Margin %	38.4%	36.5%	30.0%
R&D Expenses	759.9	579.2	741.8
R&D to Revenue %	8.4%	6.5%	8.4%
SG&A Expenses	1,339.2	1,409.3	1,509.2
SG&A to Revenue %	14.8%	15.8%	17.1%
Operating Expenses	7,676.7	7,640.3	8,416.9
EBITDA 1	1,373.9	1,263.3	390.5
EBITDA %	15.2%	14.2%	4.4%

- Recurring revenue at 34.7%
- Gross Profit Margin at 38.4%
- EBITDA Margin at 15.2%



Q3 Snapshot (Rs Lakhs)



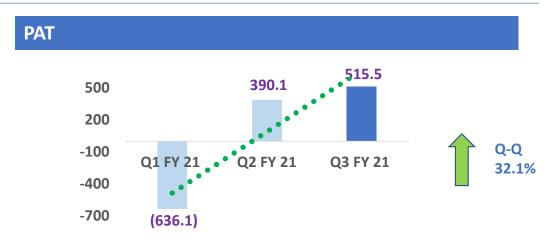


Quarter Financials (Rs Lakhs)



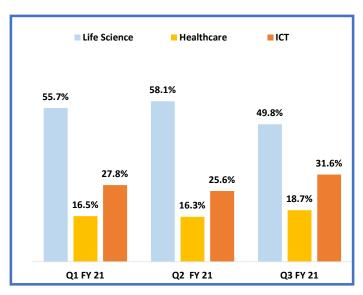




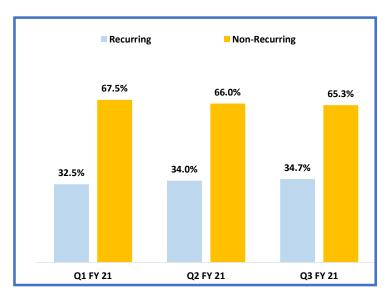


SECUREKLOUD

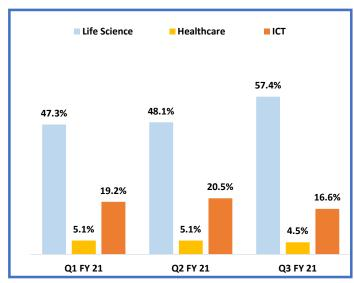
Revenue Metrics



Segmental Revenue



Recurring / Non-Recurring Revenue

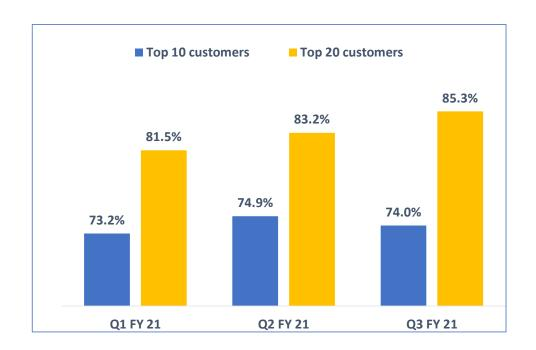


Segmental Recurring Revenue



Client Composition and Relationship

Client Contribution to Revenue

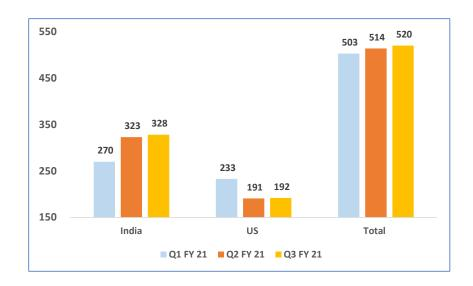




Employee metrics – Headcount

Head Count	Q1 FY 21	Q2 FY 21	Q3 FY 21
Software Professional*	417	425	432
S&M	33	39	42
G&A	53	50	46
Total	503	514	520

Women Employee represent 24 % of total HC in Q3

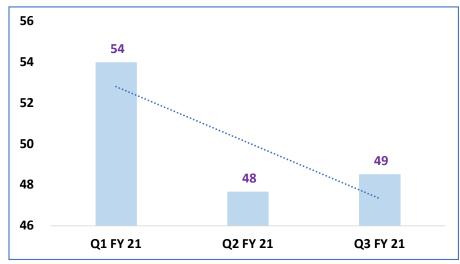


^{*}Includes contractors

Net DEBT Status (Rs Lakhs)

Debt Status	As on Jun,30	As on Sep,30	As on Dec,31
Gross Debt	14,372	13,367	12,798
Cash in Hand	872	672	1,258
Net Debt	13,500	12,696	11,540

DSO (in Days)









Thank You

