FY22 Q3 Earnings Presentation

February 7, 2022



Safe Harbor Notice

This presentation has been prepared by SecureKloud Technologies Ltd. solely to provide information about the Company.

No representation or warranty, express or implied is made as to, and no reliance should be placed on, the fairness, accuracy, completeness or correctness of such information or opinions contained herein. None of the Company nor any of its respective affiliates, advisers or representatives, shall have any liability whatsoever (in negligence or otherwise) for any loss howsoever arising from any use of this presentation or its contents or otherwise arising in connection with this presentation.

The information contained in this presentation is only current as of its date. The Company may alter, modify or otherwise change in any manner the content of this presentation, without obligation to notify any person of such revision or changes. Certain statements made in this presentation may not be based on historical information or facts and may be "forward-looking statements", including those relating to the Company's general business plans and strategy, its future financial condition and growth prospects, and future developments in its industry and its competitive and regulatory environment. Actual results may differ materially from these forward-looking statements due to a number of factors, including future changes or developments in the Company's business, its competitive environment, information technology and political, economic, legal and social conditions in India. Please note that this presentation is based on the publicly available information on SecureKloud Technologies Ltd. including but not limited to Company's website and Annual Reports.

This communication is for general information purposes only, without regard to specific objectives, financial situations and needs of any person. Please note that investments in securities are subject to risks including loss of principal amount. This presentation does not constitute an offer or invitation to purchase or subscribe for any shares in the Company and neither any part of it shall form the basis of or be relied upon in connection with any contract or commitment whatsoever.





Business Update

I am pleased to announce the acquisition of Devcool Inc, a leading EHR solution and Managed Services Company; this acquisition will strengthen our EPIC practice and extend our reach into cancer research hospitals and university medical centers. We will continue to grow aggressively on our M&A and Organic growth objectives which will help us gain significant market share.

Our pipeline shows a healthy mix of medium and large deals as well as expansion of our product portfolios.

Suresh Venkatachari, Chairman & CEO

Company Overview

SecureKloud, a market leader in Enterprise Cloud Transformation for regulated industries that have stringent Cloud Security & Compliance requirements.

Location

- HQ: Chennai, India
- US HQ: Pleasanton, CA
- Sales Office: Chicago, IL; East Brunswick, NJ; Pleasanton, CA
- DevOps Centers: Pleasanton, CA and Chennai, India

Industry Verticals

- Healthcare & Life Sciences
- Automotive
- **BFSI**
- Media & Entertainment
- Manufacturing & Supply chain

SECUREKLOUD

Partnerships

Offerings

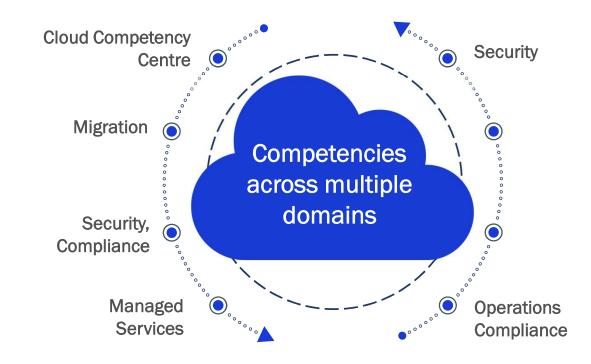
- AWS Premier Partner 6 years in a row
- 4th consecutive year Audited AWS NexGen Managed Services Provider
- Google Cloud Services partner
- Extensive knowledge and expertise in Microsoft **Azure**

- Platforms: CloudEz, DataEz, readabl.ai, CloudAuth, Blockedge and DRaaS
- Cloud and DevOps Automation
- NexGen Managed Services
- Data Science, Analytics and AI/ML Services
- Cloud Security and Compliance



Our Cloud Expertise

- Multi cloud automation expertise – AWS, Azure & GCP
- First to market SaaS based CloudEz, DataEz, DRaaS and readabl.ai platforms for industry verticals
- Enterprise-wide business transformation services
- Industry recognized innovative Cloud and AI/MLsolutions









Security & Regulatory Compliance

- Regulatory Compliance Experts
 ✓ HIPAA, GxP, FIPS, PCI-DSS, etc.
- Battle Tested at Highly Regulated Industries
- Chaired & contributed to SAML 2.0 Specification
- HITRUST Certification self assessed
- ISO 27001:2013 recertification achieved



Business Highlights



Business Highlights

Healthcare and Life Sciences

- Acquired DevCool Inc., USA Electronic Health Record (EHR) focused Healthcare IT and Managed Services Company
- Signed a multi-year platform deal for readable.ai to digitalise medical records and provide managed support for 5 years
- Successful implementation of MEDITECH-as-a Service (MaaS) for a Arizona based health care centre
- Renewed an opportunity to implement a secure and fully managed enterprise cloud platform for a
 Fortune 100 pharmaceutical giant

Other Verticals

- Executed a speech translation service for a Fortune
 100 technology company
- Signed a multi-year contract with a leading Logistics company to provide cloud managed services

Partnerships

- AWS Premier Partnership Renewed for 2022
- Co-presenting readabl.ai solution (built on and available in the Google Cloud Marketplace) at this year's ViVE Conference in Miami in March 2022



Financial Highlights



Consolidated Financial Highlights (₹ in lakhs)

Key Indicators	Q3 FY22	Q2 FY22	QoQ
Revenue			
Revenue from operations	9,549	8,714	9.6%
Expenses			
Employee benefit expenses	9,079	8,626	5.3%
Other operating expenses*	4,235	2,033	108.3%
Total expenses	13,314	10,659	24.9%
EBITDA	(3,765)	(1,945)	
EBITDA margin	(39.4)%	(22.3)%	
Other income	23	14	61.7%
Depreciation and amortisation	181	162	11.5%
Finance cost	251	310	(19.3)%
РВТ	(4,174)	(2,403)	
Tax	4	(4)	
PAT	(4,178)	(2,399)	

^{*}Includes the following one time costs in 'Other Operating expense' amounting to Rs 2,081 lakhs:

- IPO and acquisition related expense of Rs. 1,792 lakhs
- Cloud hosting expenses of Rs. 289 lakhs



Normalized Financial Highlights – Q3 FY 22 (₹ in lakhs)

Increase in recurring revenue

- QoQ revenue growth of 9.6%
- Recurring revenue continues to grow consistently, increased to 40.5% from 39% QoQ

R&D costs are lower by Rs 6 crores

Invested in Sales and Branding in Blockchain platform

Key Indicators	Q3 FY22	Q2 FY22
Revenue	9,549	8,714
Recurring Revenue	40.5%	39.0%
Gross Profit	2,536	2,292
Gross Profit Margin %	26.6%	26.3%
R&D Expenses	1,266	1,871
R&D to Revenue %	13.3%	21.5%
SG&A Expenses	2,955	2,365
SG&A to Revenue %	30.9%	27.1%
Operating Expenses	11,234	10,659
EBITDA	(1,685)	(1,945)
EBITDA %	(17.6)%	(22.3)%



Q3 Snapshot (₹ in lakhs)



Revenue

9,549



Gross Profits

2,536 (26.6%)



R&D

1,266 (13.3%)

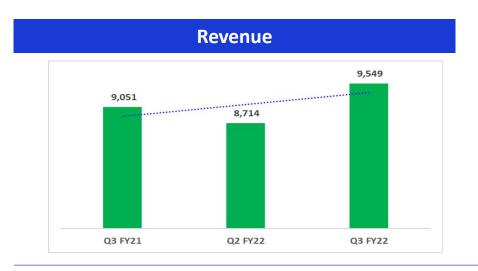


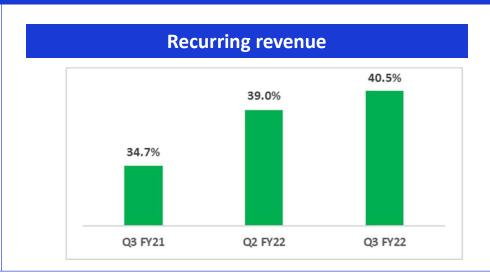
Recurring Revenue

40.5%



Quarterly KPIs (₹ in lakhs)





R & D Expenses and % to revenue

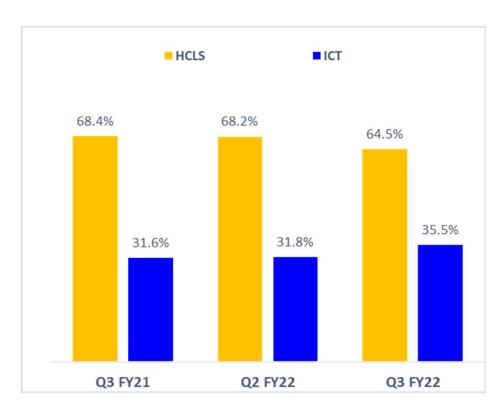


- Recurring revenue continues to grow
- Witnessing customers adopting managed support services in Healthcare



Revenue Metrics

Overall recurring revenue has gone up to 40.5% in Q3 FY22 from 39% in Q2 FY22



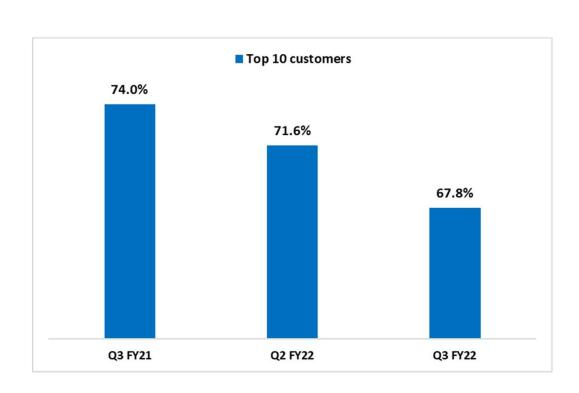
Segmental Revenue



Recurring / Non-Recurring Revenue



Client Composition and Relationship



Continued to grow revenue outside of top 10 customers



Debt status (Rs Lacs)

Particulars	As at	As at	As at
	March 31, 2021	September 30, 2021	December 31, 2021
Term loans and working capital loan	5,600	5,584	5,542
Promoters	5,239	5,239	4,512
Convertible - Note	3,109	3,189	-
Gross Debt	13,948	14,012	10,054
Cash in Hand	3,448	1,094	1,653
Net Debt	10,500	12,918	8,401

Gross Debt reduction due to repayment of promoter loans and conversion of Note to Equity in HCTI.



Head count metrics

Head Count (Incl Contractors)	Q3 FY21	Q2 FY22	Q3 FY22
Software Professional	432	495	605
S&M	39	65	70
G&A	49	60	64
Total	520	620	739

Women employees represent 22% of total headcount

Thank You

